

Have an adult help you assemble the straw mast to top your pirate pizza!

YOU WILL NEED:

Red and black craft paper, Glue stick or two sided tape, Scissors, 2 Drinking straws or wooden skewers

DIRECTIONS:

- 1. Cut two 6"x4" pieces of red craft paper.
- 2. Create a small hole at the center of the top and bottom. Push straw or skewer through holes.
- 3. Cut the flags from this page, fold and glue to attach to the top of the straw or skewer.
- 4. Plant the finished mast in the center of your pirate pizza.

space on the plate with the berries.



Enjoy your Pirate Ship Pizza while watching Disney's Diamond **Edition of Peter Pan!**

sheet and bake in the oven for

8 minutes.

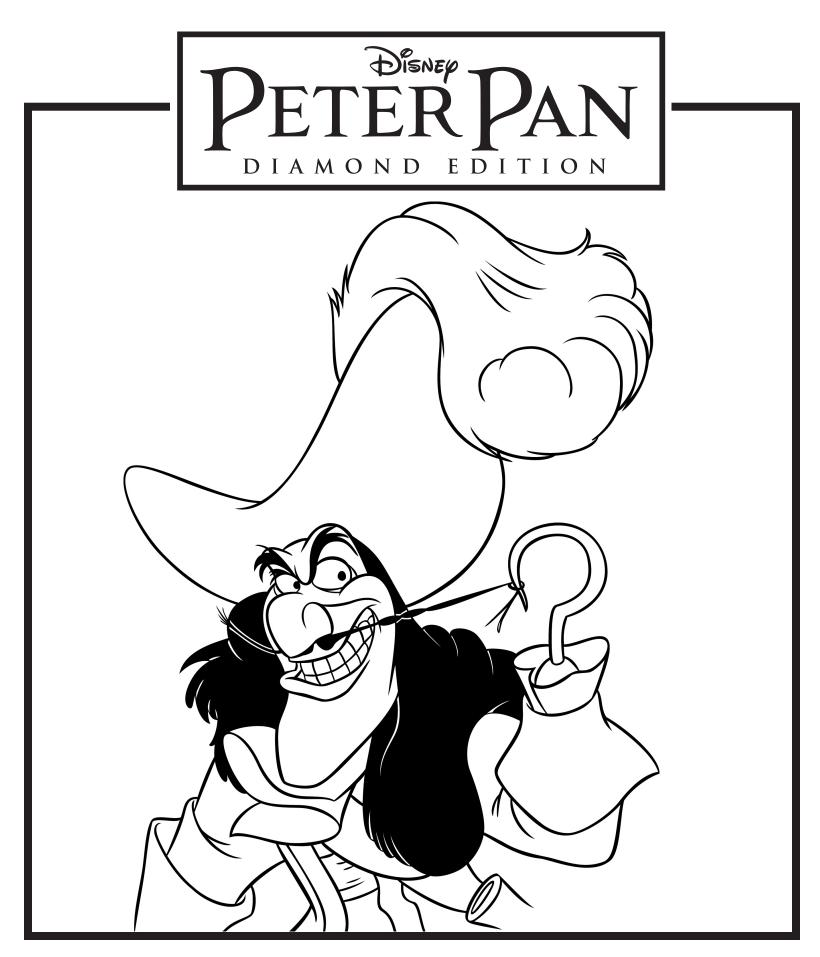
BLU-RAY™ COMBO PACK AND HD DIGITAL ON FEBRUARY 5TH









Blu-ray™ Combo Pack and HD Digital on February 5th



Blu-ray™ Combo Pack and HD Digital on February 5th



Blu-ray™ Combo Pack and HD Digital on February 5th



Blu-ray™ Combo Pack and HD Digital on February 5th



Blu-ray™ Combo Pack and HD Digital on February 5th